### ORIGINAL ARTICLE

# Integrated Planning of Workload and Supplies for Planned Maintenance on Soil Preparation Tractors



https://cu-id.com/2177/v32n3e03

# Planificación integrada de carga de trabajo-insumos mantenimientos planificados en tractores de preparación de suelo

<sup>(1)</sup>Yoel Betancourt Rodríguez<sup>1</sup>\*, <sup>(1)</sup>Rainiel Sánchez Sánchez<sup>II</sup>, <sup>(1)</sup>Anabel Quintero<sup>III</sup>, <sup>(1)</sup>Omar Antúnez Antúnez<sup>IV</sup>

<sup>1</sup>Instituto de Investigaciones de la Caña de Azúcar Villa Clara (INICA-Villa Clara). Ranchuelo, Villa Clara, Cuba.

<sup>II</sup>Empresa Agroindustrial Azucarera (EAA) Panchito Gómez Toro, Vi lla Clara, Cuba

<sup>III</sup>Instituto de Investigaciones de la Caña de Azúcar (INICA), INICA-Cienfuegos, Cuba.

<sup>IV</sup>Empresa Agroindustrial Azucarera (EAA) 5 de Septiembre, Cienfuegos, Cuba.

**ABSTRACT:** The proper application of agricultural machinery requires, among other aspects, the necessary inputs to perform planned maintenance (PM) in a timely manner. The objective of the research was focused on developing a procedure for the integrated planning of the workload and the PM inputs for the soil preparation tractors. The research was carried out at "Panchito Gómez Toro" Sugar Agroindustrial Company, in an area of 1833.4 ha, in 48 blocks dedicated to sugar cane. LabraS software was used for tillage planning and functionalities were added to plan the maintenance and associated supplies (oils, greases and coolant and brake fluids). The conditions were characterized by prevailing problems of effective depth, poor drainage and stoniness (between 19 and 22%), as well as by the predominance of the medium soil texture (93%) and the conditions of the soil surface in areas of cane demolition (74%). Satisfactory results were achieved through LabraS software in the integrated data collection of the workload and the PM inputs for the available tractors, and according to their ownership (MTZ-80, T-150K, Belarus 1523 and Komatsu), in addition the information was specified by month and total in the year. This result made possible to carry out adequately the quarterly and annual balance of lubricants requested by AZUMAT Logistic Company, in addition to varying the demand based on the existing statistics, or the changes arising thank to the computerization of the process.

Keywords: Computerization of Processes, Demand for Inputs, Agricultural Planning.

**RESUMEN:** La aplicación adecuada de la maquinaria agrícola requiere, entre otros aspectos, de los insumos necesarios para realizar los mantenimientos planificados (MP) de forma oportuna. El objetivo de la investigación se centró en desarrollar un procedimiento para la planificación integrada de la carga de trabajo y los insumos para los MP de las fuentes energéticas de preparación de suelo. La investigación se realizó en la Empresa Agroindustrial Azucarera Panchito Gómez Toro en un área de 1833,4 ha y concentrado en 48 bloques dedicados a caña de azúcar. Se utilizó el software LabraS para la planificación de la labranza y se le agregaron funcionalidades para planificar los mantenimientos y los insumos asociados (aceites, grasas, líquidos refrigerantes y de freno). Las condiciones se caracterizaron por predominar problemas de profundidad efectiva, mal drenaje y pedregosidad (entre 19 y 22%), así como por prevalecer la textura media del suelo (93%) y las condiciones del terreno en áreas de caña de demolición (74%). Se lograron resultados satisfactorios mediante el software LabraS en la obtención integrada de la carga de trabajo y los insumos para los MP de las fuentes energéticas disponibles en función de su pertenencia (MTZ-80, T-150K, Belarus 1523 y Komatsu), además especificados por mes de trabajo y total en el año. Este resultado posibilitó realizar adecuadamente el balance trimestral y anual de lubricantes solicitados por la Empresa de Logística AZUMAT, además de variar la demanda en función de la estadística existente, o de los cambios surgidos por estar informatizado el proceso.

Palabras clave: informatización de procesos, demanda de insumos, planeación agrícola.

\*Author for correspondence: Yoel Betancourt-Rodríguez, e-mail: <u>yoel.betancourt@nauta.cu;</u> <u>yoelbr15@gmail.com</u> Received: 21/02/2023 Accepted: 24/06/2023

#### INTRODUCTION

The planning of technical maintenance and repairs of tractors in Cuba, according to <u>Fernández-Sánchez</u> <u>et al. (2016)</u>, was carried out using the information contained in the technological charts of agricultural crops, for having the different activities and the volume of fuel to be consumed by the machines in the year. The same author stated that one of the disadvantages was related to the high laboriousness and time required by the large volume of information to be processed, which also requires knowledge and practical skills for its use. However, such a limitation could currently be counteracted by the advances made in computing and communications technology, with which such methods could be resumed based on the degree of precision that is available.

According to <u>Salas (2020)</u>, companies need to have a maintenance plan to achieve efficiency in the operation of their equipment and achieve optimal values in operational effectiveness. In that sense, the creation in 2009 of the Base Business Units of Technical Services (UEBIST), in the Ministry of Agriculture, made it possible to recover the planning and control activities of technical services with a priority approach (<u>Suárez, 2011</u>).

The periodicity of maintenance and repairs, as well as the demand for associated inputs in conditions where the equipment has a long operating time and does not have an active hour meter, is determined in liters of fuel consumed. However, this form requires efficient technological means for its dispatch and greater control over its use to ensure adequate precision in terms of consumption actually executed (Fernández-Sánchez *et al.*, 2016). Other methods identified by <u>Daquinta (2008)</u> are related to chronological hours of work, in conventional standard hectares, kilometers traveled and in motor-hours.

A method for planning technical services to tractors and the demand for lubricants was proposed Fernández-Sánchez et al. (2016). This consisted of initially identifying the planned monthly and annual workload, expressed in liters of fuel, by tractor make through the support of a platform, the AnaExplo program. Later, with mathematical expressions and the use of probabilistic methods, supported in Microsoft Excel Spreadsheets, the quantity and types of maintenance and repairs by tractors make and the corresponding demand for lubricants is determined with a monthly and annual frequency. This process, as it is worked separately, is laborious for the user and with less precision due to the method that determines the workload, since the technological charts are predefined and are not conformed according to the specific working conditions of each entity.

In AZCUBA Sugar Business Group, the determination of the demand for inputs takes into

account the experience of previous years in terms of the technical coefficient of the equipment, the history of causes of breakages and the money available. With this information, the order or capture of the demand for inputs by activity globally, services and equipment is requested, in order to have a coefficient of technical availability of machinery greater than 85%. However, in the planning, factors such as working conditions, the type of activity, the level of work and the provenance are not integrated, which can bring inadequate results with the respective negative repercussion on the technical state, the useful life of the machinery and in the economic indicators for the associated company or entity.

The need to improve soil tillage in the AZCUBA Sugar Business Group led to the creation, for sugar cane, of a Service for Technical Assistance in Soil Tillage (<u>Betancourt *et al.*, 2018</u>). This service has a computer tool for planning, the software (SW) LabraS, whose validation has shown satisfactory results in the recommendation of technological charts, mainly in the processes of soil preparation, planting and postharvest cultivation (<u>Pérez, 2018</u>; <u>Betancourt *et al.*, 2019a; Betancourt *et al.*, 2019b).</u>

Planning tillage with the automated system LabraS, allows obtaining, with adequate precision, the workload by applying the ISMACE criteria in the algorithms (integration into the recommendations the knowledge of soil, machinery, crop with the work environment) and the demand for inputs for planned maintenance (PM), previously defining functionalities for that purpose. Therefore, it is possible to carry out planning on the same platform with greater precision and less complexity for the user. Due to the above, the objective of the research is to develop a procedure for the integrated planning of the workload and the inputs for the MP of the soil preparation tractors.

### MATERIALS AND METHODS

The research was carried out at "Panchito Gómez Toro" Sugar Agroindustrial Company (EAA) in Villa Clara Province, belonging to AZCUBA Sugar Business Group. The soil preparation campaign was planned for 1833.4 ha, concentrated in 48 blocks dedicated to sugarcane. The predominant soils in the EAA are Sialitic Humic (53%), Sialitic Brown (20%) and Vertisols (15%), according to the 2015 genetic classification proposed by <u>Hernández *et al.* (2015)</u>.

Four tractor marks were identified for soil preparation (Table 1). In all cases the amount of inventory corresponded to the active equipment. Those of own belonging are from the production units (UPC), those means of the EAA belong to the company and those of hiring correspond to an enterprise different from EAA, but since they are in the work environment, their service can be hired.

Tractor	Category	Existence
BELARUS 1523	EAA	4
MTZ-80	Own (UPC)	5
Komatsu D80	Hiring	2
T-150K	Hiring	5

Table 1. Tractor inventory for soil preparation

The aggregates available in the EAA respond to the needs of works conceived in the SW LabraS for soil preparation (<u>Table 2</u>).

The procedure developed to determine, in an integrated way, the workload-inputs for the MP of the tractors in the LabraS platform was carried out in the following stages:

- 1. Identify the management conditions for the technological process evaluated.
- 2. Plan the actual workload by mark of equipment based on the technological charts and following the ISMACE criteria.
- 3. Define the encoders for inputs, components, component capabilities and change regimes (development of new algorithms in the platform).
- 4. Establish the reports for the demand for inputs according to technological process, mark of equipment and its category (EAA, UPC and Hired).
- 5. Define a report for the demand on a quarterly basis, so that it coincides with the system established by the Supply Company AZUMAT.

The planning of the technological charts was carried out by minimum management unit, the sugarcane block. The procedures applied, the planning indicators and the description of the computer platform were reported by <u>Betancourt *et al.* (2019 a)</u>. The methodology applied to request the data from the growers, coincides with the description done by  $\underline{P\acute{e}rez}$  (2018).

In this investigation, the determination of inputs was focused on the needs to replacement for planned maintenance. The inputs related to oils, greases, brake fluid and coolants were considered for the analysis.

The types of lubricants to be recommended by equipment, the moments of replacement and the capacities of each system by tractor mark followed the provisions of the lubrication guides defined by AZCUBA Sugar Business Group (AZCUBA, 2016)<sup> $\dagger$ </sup>.

The demand for inputs (Dl) in liters or kg was determined with the expression (1):

$$Dl = \frac{MhP}{Pc} * Ca \quad (1)$$

where: MhP- Moto hours planned, equals to one hour of engine work (Moto-hours), Pc- Change periods (Moto-hours) and Ca- System capacity (L, kg).

#### **RESULTS AND DISCUSSION**

The soil surface conditions were characterized by the predominance of demolition areas (74%). Those of fallow or with cane with very low agricultural yield not harvested in 26%. The area coming from the rotation with other crops were found null.

The evaluation of the limiting factors for the tillage mechanization (FML) in the soil preparation of

Tractor	Implement	Labor		
MTZ-80	ADI-3	Break (Disco)		
BELARUS 1523	AT-90	Break (Discs) <sup>1</sup>		
T-150K	AF Leveler	Land leveling		
MTZ-80	UNIGREEN Sprayer	Herbicide application		
BELARUS 1523	AT-90	Crossing (Discs) <sup>1</sup>		
BELARUS 1523	Scarifier Bayamo (Modified)	Medium subsolation <sup>3</sup>		
BELARUS 1523	Chisel	Crossing (Arrows) <sup>2</sup>		
BELARUS 1523	Chisel	Break (Arrows) <sup>2</sup>		
Komatsu D80	Heavy Discs Harrow	Heavy harrow		
BELARUS 1523	GAPCR Discs Harrow	De-Crown and medium harrow		
T-150K	Rome Discs Harrow	Light and medium harrow		

Table 2. Tractor and implement for soil preparation work in EAA

Legend: 1- For implements with disc work organs. 2-For implements that do not invert the soil prism without including subsolation. 3- Subsoilers for medium power tractors that are not designed to work in areas

with the presence of rocks, roots and trunks.

<sup>†</sup>AZCUBA. (2016). Updated Lubrication Guide for Combined Agricultural Equipment, Tractors and Implements, 9 pp.



FIGURE 2. Recommended technology chart for a management condition

1833.4 ha (Figure 1), showed a predominance of the problems of effective depth (37.6%) and poor drainage (22%), followed by stoniness (19%). Other factors were found but to a lesser extent, less than 2%, such as salinity, rockiness and compaction. The areas without limitation constituted approximately 22%. In that sense, technological management from a comprehensive sustainability perspective focuses on solving the limitations for the development of the crop, linked to tillage and on the correct selection of equipment to avoid breakage, coinciding with what was stated by Crespo *et al.* (2013), Oliva *et al.* (2014) and Betancourt *et al.* (2018).

The technological chart recommended by the LabraS software (Figure 2), shows, for the minimum management unit (the sugarcane block), the technological alternative, the selected variant, the labors sequence, the start and finish date, the aggregates and the exploitation parameter, performance and fuel consumption, depending on the area to be processed. This report is the basis for carrying out the machinery exploitation analysis and consequently, to determine the demand of inputs for the MP of soil preparation tractor.

To ensure an adequate planting bed under management conditions, 12 tasks were recommended in soil preparation (Figure 3a). The recommended machinery coincides with the available equipment and according to the category, the UPC's own (MTZ-80), the EAA (BELARUS 1523) and those of hiring service (Komatsu D80 and T-150K), in all cases with their respective implements. The works with greater representativeness, with more than 1000 ha, are determined by the De-Crown, the Medium Harrow, the Land leveling and the Light Harrow.

On the other hand, the complex conditions in 26% of the area of the soil surface prevented the use of scarification [(Break (Arrows) and Crossing (Arrows)] in the maximum expression. Of a potential of 79%, it was only recommended for breaking and crossing in 717 ha and 970 ha, respectively, which represented an average of 46% of the area. That limitation had a negative impact on the use of technological, energy and environmental benefits reported by the application of that equipment (Gutiérrez *et al.*, 2013; Crespo *et al.*, 2013, Oliva *et al.*, 2014, Tesouro *et al.*, 2019).

A total fuel demand of 193 197.8 liters was determined to face the working conditions (Figure 3b),

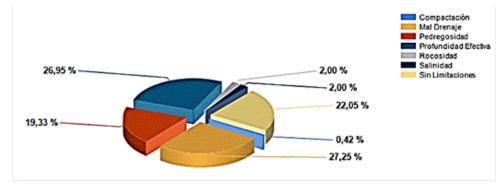


FIGURE 1. Limiting factors for the mechanization soil tillege

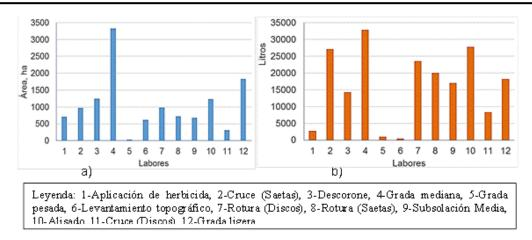


FIGURE 3. Area to be carried out (a) and fuel demand (b) by work

which included the tasks defined in the technological charts. They can be framed in three fundamental groups: conditioning (herbicide application) with 2 690.0 L; the primary and part of the secondary tillage (breaking, medium harrowing and crossing) with 144 578.8 L and the leveling (light harrowing and land leveling) that demanded 45 928.8 L.

The planning of tasks in the technological charts for soil preparation at the EAA "Panchito Gómez Toro", using the ISMACE criteria, were carried out satisfactorily for the research conditions. Similar results with the use of the LabraS platform in other conditions and technological processes were reported by <u>Pérez (2018)</u>, <u>Betancourt *et al.* (2019a)</u> and <u>Betancourt *et al.* (2019b).</u>

From the technological chart, the workload and fuel demand were determined differentiated by tractor mark, also including the time required in the campaign (Figures 4 a, b). In this sense, the MTZ-80 is the one with the highest demand in January and March 2021, and to a lesser extent in February and April, in all cases in the labor Break (Discs) with ADI-3, with the aim of complementing the planned work in soil preparation through the incorporation of UPC equipment. Work demand from January to May is followed by the T-150K with 464 workdays at the operation, the Belarus leveling 1523 with 280 workdays directed to primary and secondary tillage and finally the Komatsu D80 with only three days, one in January and two in March, with the heavy harrow.

Regarding fuel request, the demand is led by the BELARUS 1523 and the T-50K, with 92,000 and 80,000 liters of diesel, respectively. In both tractor mark, the work was framed in January to May period. Despite the MTZ-80 has longer working hours, the engine's fuel consumption per hour is lower than the rest of the tractors, reason that justifies the lower fuel demand (28,000 liters). On the contrary, the high hourly fuel consumption of the Komatsu D80 explains why, despite the reduced work done, the demand is 9000 liters.

According to <u>Da Silva (2018)</u>, in planning, it is necessary to coherently organize the steps to follow to achieve the established objective. In this sense, the parameters determined previously through the use of the ISMACE criteria, allowed precise planning and provided the necessary elements to achieve the improvement of the system for the demand of lubricants according to the hours of work planned in a differentiated way by its classification (ownership) and tractor mark (Table 3).

The quarterly and total demand for consolidated lubricants facilitates differentiating purchase plans according to the owner of the equipment, as well as requesting inputs based on the lubricants specified by tractor mark (Table 4).

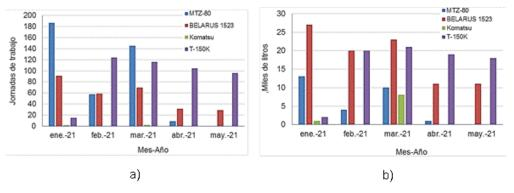


FIGURE 4. Demand for work (a) and fuel (b) monthly by tractor

Classification	Tractor	Input	Total input demand, L o kg
		Super multi 15W 40	279,8
		TDF	317,0
	DELADUS 1522	EP 90 GL5	51,3
EAA	BELARUS 1523	Synthetic oil PAG SD-20 SANDEN	0,5
		CASTROL Response DOT 4	3,5
		LISAN 2 EP	56,0
		H 68	139,8
		LISAN 2 o 3	0,6
		H 68	1,6
Hiring	Komatsu D80	S.D.DB 40	3,6
		Multi A 50	1,1
		EP 140 GL 4	2,3
		LISAN 2 o 3	218,0
Hiring	T 150K	Multi A 50	359,4
	T-150K	Super multi 15W 40	799,4
		EP 90 GL4	151,4
		MP 140	66,3
		GC 2	47,7
Own (UPC)	MTZ-80	LISAN 2 o 3	47,7
		Multi A 50	151,1
		C 100	170,3

 Table 3. Demand for lubricants according to tractor mark and its ownership

**Table 4.** Quarterly and total demand for lubricants

In much	Unit of monomout	20	21	Grand Total
Input	Unit of measurement-	1st Trimester	2nd Trimester	Grand Iotai
Synthetic oil PAG SD-20 SANDEN	L	1	0	1
C 100	L	167	4	171
CASTROL Response DOT 4 (Base Mono etilín-glicol)	L	3	1	4
EP 140 GL 4	L	2	0	2
EP 90 GL4	L	85	67	152
EP 90 GL5	L	48	13	61
GC 2	kg	47	1	48
H 68	1	111	30	141
LISAN 2 o 3	kg	169	97	266
LISAN 2 EP	kg	44	12	56
MP 140	L	65	2	67
Multi A 50	L	350	162	512
S.D.DB 40	L	4	0	4
Super multi 15W 40	L	667	412	1079
THF	L	249	68	317

This result includes the lubricants specified and approved by the AZCUBA Sugar Business Group for all tractor systems. In addition, it is shown in such a way that it facilitates the request to the AZUMAT supplier when establishing the demand per quarter. In the year 2021, the demand was concentrated in the first two quarters and absorbed the work carried out by the available tractors, regardless of the mark and the ownership.

Obtaining both recommendations, by quarters and differentiated even by mark of equipment, demonstrates that the system created on the LabraS platform allows the improvement of the demand for lubricants according to the requirements of the grower, which will facilitate the reorganization process that is being carried out in the Cuban sugar agro-industry and the cooperative development program that is also promoted.

It is important to point out that the analysis in the tractor was based only on the demand by change of lubricant, as established by the equipment manufacturer and it was approved by AZCUBA. However, in the time of work, lubricants are also required for filling or covering unforeseen breaks,

which will depend on the years of operation of the tractor and the expertise of the operators, among other parameters and that increases the general demand for the different inputs used.

In order to cover the demand for lubricants mentioned above and taking into account the statistics of previous years respect to lubricant consumption, an option was enabled in the LabraS platform to modify the results in the percentage that the user predetermines (Figure 5).

On the other hand, it is significant to highlight that in SW LabraS, the types and amounts of maintenance and repairs by tractor mark are also planned, however, they were not shown because they were not formed part of the objective of the paper.

Also, the investigation only evaluated the demand for the tractor, however, the work was recommended by means of soil preparation aggregates (tractor and implement), therefore, in order to carrying out the planning in production conditions, the indices by implement must be included.

The results obtained show that the use of computer media is a very effective tool in decision making, in reducing operation time and in the ease of solving changes that arise immediately. A similar opinion was stated by <u>Pereira *et al.* (2015); de las Cuevas *et al.*, (2015); <u>Álvarez *et al.* (2015)</u> and <u>Betancourt *et al.* (2019b).</u></u>

The procedures applied through the integration in the same platform of the determination of the technological charter-workload-demand for inputs for the MP facilitated the improvement of the current system with satisfactory results and solved the present limitations exposed at the beginning of the paper.

### CONCLUSIONS

- The workload and fuel demand of the available tractors in soil preparation were satisfactorily determined from the recommended technological charts with SW LabraS, differentiated for a specific and total period in the year based on the agrotechnical requirements of sugarcane for the evaluated conditions.
- The inputs demand for the MP was adequately determined by mark and ownership of the tractors through the application of work procedures integrated in the SW LabraS (Workload-MP inputs) and included the quarterly and annual balance of lubricants requested by AZUMAT.

## REFERENCES

- ÁLVARERZ-TORRES, E.: ""Frecal", herramienta para el cálculo de las fuentes energéticas", *Revista Ingeniería Agrícola*, 5(3): 57-62, 2015, ISSN: 2227-8761.
- AZCUBA: Guía de Lubricación Equipos Agrícolas Combinadas, Tractores e Implementos actualizado, Inst. Grupo Empresarial Azucarero AZCUBA, La Habana, Cuba, 9 p., 2016.
- BETANCOURT-RODRÍGUEZ, Y.; ALONSO-CAMACHO, D.; GONZÁLEZ-MORALES, A.B.; LA ROSA-AGRAMONTE, A.J.: "Sistema automatizado LabraS para la planificación de la labranza de suelo en caña de azúcar", *Revista Ciencias Técnicas Agropecuarias*, 28(4), 2019a, ISSN: 2071-0054, Publisher: Universidad Agraria de La Habana.

					Le	braS								
Procesos	Recomendaciones Informe	s Codifi	icadores	Útiles	7		Carlos Carlos		No. of		Same.	1999	0.53	NEU SUBRIS
A: VILLA CLAR	A UEB: PANCH	ITO GOME	Z TORO	- 💠 Ge	enerar Repo	orte		11200223	2010112012				1.00	
roceso: Defe	restación y Fomento 🗌 Nivelación Bá	sica 🗹 Pres	paración de	Suelos 🔲	Plantación	Fetha	sación y/a C	Litive pest	Cosecha					
ertenenciæ 🗹	Propios 🗹 UEB 🗹 Terceros 🍕	ha	emento %	0	-									
4 1 d	2 🕨 🕅 🛛 🔹 🛞 🖨 🖬	Q1 44	100%		• 2	B	uscar   S	iguiente			10.000			
-	vicio de Labranza de da Mensual de Lui		tes d	e las l	Fuent	es En	ergét	licas						
mpresa Azuc ANCHITO GC Trocesos Tecr Pertenencia:	ológicos: Preparación de Sue Propios, UEB, Terceros	rlos												
mpresa Azuc ANCHITO GC trocesos Tecr Pertenencia: ncremento: 0	MEZ TORO Iológicos: Preparación de Sue Propios, UEB, Terceros	elos Ene,	Feb.	Mar,	Abr.	May,	Jun.	Jul.	Ago,	Sep.	Oct.	Nov.	Dic,	Total
mpresa Azuc ANCHITO GC Trocesos Tecr Pertenencia:	MEZ TORO iológicos: Preparación de Sue Propios, UEB, Terceros %						Jun. 0,0							Total 170,3
mpresa Azuc ANCHITO GC trocesos Tecr Pertenencia: ncremento: 0 Equipo	MEZ TORO hológicos: Preparación de Sue Propios, UEB, Terceros % Insumo	Ene.		62,1	3,8			0,0	0,0		0,0	0,0	0,0	
mpresa Azuc ANCHITO GC Procesos Tecr Pertenencia: norremento: 0 Equipo	MEZ TORO hológicos: Preparación de Sue Propios, UEB, Terceros % Insumo C 100	Ene. 79,9	24,6 6,9	62,1 17,4	3,8 1,1	0,0	0,0	0,0	0,0	0,0	0,0	0,0	0,0	170,3
mpresa Azuc ANCHITO GC trocesos Tecr Pertenencia: ncremento: 0 Equipo	MEZ TORO hológicos: Preparación de Sue Propios, UEB, Terceros % Insumo C 100 GC 2	Ene. 79,9 22,4	24,6 6,9 6,9	62,1 17,4 17,4	3,8 1,1 1,1	0,0 0,0 0,0	0,0	0,0	0,0 0,0 0,0	0,0	0,0	0,0	0,0 0,0 0,0	170,3 47,7
mpresa Azuc ANCHITO GC Procesos Tecr Pertenencia: norremento: 0 Equipo	MEZ TORO kológicos: Preparación de Sue Propios, UEB, Terceros % Insumo C 100 GC 2 LISAN 2 o 3	Ene. 79,9 22,4 22,4	24,6 6,9 6,9 9,6	62,1 17,4 17,4 24,2	3,8 1,1 1,1 1,5	0,0 0,0 0,0	0,0 0,0 0,0	0,0 0,0 0,0 0,0	0,0 0,0 0,0	0,0 0,0 0,0	0,0 0,0 0,0	0,0 0,0 0,0	0,0 0,0 0,0 0,0	170,3 47,7 47,7
mpresa Azuc ANCHITO GC Procesos Tecr Pertenencia: norremento: 0 Equipo	MEZ TORO kológicos: Preparación de Sue Propios, UEB, Terceros % C 100 GC 2 UISAN 2 o 3 MP 140	Ene. 79,9 22,4 22,4 31,1	24,6 6,9 6,9 9,6 21,9	62,1 17,4 17,4 24,2 55,1	3,8 1,1 1,1 1,5 3,4	0,0 0,0 0,0	0,0 0,0 0,0 0,0	0,0 0,0 0,0 0,0 0,0	0,0 0,0 0,0 0,0	0,0 0,0 0,0 0,0 0,0	0,0 0,0 0,0 0,0 0,0	0,0 0,0 0,0 0,0 0,0	0,0 0,0 0,0 0,0 0,0	170,3 47,7 47,7 66,3

FIGURE 5. Option in the SW LabraS to adjust the demand for lubricants

- BETANCOURT-RODRÍGUEZ, Y.; GUILLÉN-SOSA, S.; RODRÍGUEZ-RODRÍGUEZ, J.F.; ALFONSO-VILLEGAS, A.; SÁNCHEZ-RODRÍGUEZ, R.; OLIVA-ÁGRA, L.: "Servicio para la asistencia técnica en la labranza de suelos dedicados a caña de azúcar", *Revista Ciencias Técnicas Agropecuarias*, 27(2): 1-13, 2018, ISSN: 2071-0054, Publisher: Universidad Agraria de La Habana.
- BETANCOURT-RODRÍGUEZ, Y.; PÉREZ-SANTOS, D.; ÁLVAREZ-ROJAS, A.: "Asistencia técnica de la labranza en el control de arvenses en caña de azúcar", *Revista Ingeniería Agrícola*, 9(3), 2019b, ISSN: 2227-8761.
- CRESPO, F.R.; PÉREZ, H.I.; RODRÍGUEZ, I.; GARCÍA, I.: *Manejo sostenible de tierra en la producción de caña de azúcar*, vol. Capítulo 6. Agronomía, La Habana, Cuba, 119-146 p., 2013, ISBN: 978-959-300-051-2.
- DA SILVA, K.: Significado e importancia de la planificación para una organización, [en línea], 2018, Disponible en: <u>https://www.cuidatudinero.com/13095362/cuatro-elementos-basicos-de-la-gestion-estrategica</u>, [Consulta: 18 de mayo de 2021].
- DAQUINTA, A.: *Mantenimiento y reparación de la maquinaria agrícola*, Ed. Editorial Félix Varela, La Habana, Cuba, Primera ed., La Habana, Cuba, 2008.
- DE LAS CUEVAS-MILÁN, H.R.; GÓMEZ RAVELO, DIAZ-ALVAREZ, I.; M.; FERNÁNDEZ DE CASTRO-FABRE, A.: PANEQUERONDÓN, P.: "Sistema automatizado para la determinación de las condiciones de ensayo en los conjuntos agrícolas", Revista Ciencias Técnicas Agropecuarias, 24(2): 61-67, 2015, ISSN: 2071-0054, Publisher: Universidad Agraria de La Habana.
- FERNÁNDEZ-SÁNCHEZ, M.: "Planificación de los servicios técnicos a los tractores y la demanda de lubricantes", *Revista Ingeniería Agrícola*, 6(4): 32-38, 2016, ISSN: 2227-8761.
- GUTIÉRREZ, A.; DÍAZ, F.; VIDAL, L.; RODRÍGUEZ, I.; PINEDA, E.; BETANCOURT, Y.; GÓMEZ, J.: "Manual de buenas prácticas agrícolas para el cultivo de la caña de azúcar en los suelos arcillosos pesados con regadío superficial", *Revista Cuba & Caña, (D) RNPS*, 1: 1-15, 2013.
- HERNÁNDEZ-JIMÉNEZ, A.; PÉREZ-JIMÉNEZ, J.M.; BOSCH-INFANTE, D.; CASTRO-SPECK, N.: "La clasificación de suelos de Cuba: énfasis en la versión de 2015", *Cultivos Tropicales*, 40(1),

2019, ISSN: 0258-5936, Publisher: Ediciones INCA.

- OLIVA, L.M.; GALLEGO, R.; FERNÁNDEZ, G.; RUBÉN, H.: Instructivo técnico para el manejo de la caña de azúcar. Fomento y reposición, Ed. Editorial AMA, 2da edición, Instituto de Investigación de la Caña de Azúcar (Cuba), edit. Ignacio Santana, Maribel González, Sergio Guillen Sosa, Ramón Crespo ed., La Habana, Cuba, 79-106 p., 2014, ISBN: 978-959-300-036-.
- PEREIRA-MARÍN, C.A.; PÉREZ-MENDEZ, A.; MARÍN-DARIAS, D.; GONZÁLEZ-CUETO, O.: "ExploMaq, software para la evaluación energética y económica de la maquinaria agrícola", *Revista Ciencias Técnicas Agropecuarias*, 24(1): 72-76, 2015, ISSN: 2071-0054, Publisher: Universidad Agraria de La Habana.
- PÉREZ, S.: Planificación de la labranza de suelo en caña de azúcar mediante el sistema automatizado LabraS, Universidad Central de Las Villas UCLV Facultad de Ciencias Agropecuarias, Tesis de Maestría, Santa Clara, Villa Clara, Cuba, 75, Publisher: Universidad Central "Marta Abreu" de la Villas, MSc. Thesis, Santa Clara ... p., publisher: Universidad Central "Marta Abreu" de la Villas, MSc. Thesis, Santa Clara ..., 2018.
- SALAS-AGUILAR, R.: Propuesta del plan de mantenimiento en el taller de maquinaria pesada de la Empresa Minera Castor, Ancash 2020, [en línea], Escuela Académico Profesional de Ingeniería Mecánica, Universidad Continental, Arequipa, Perú, Trabajo de Investigación para optar el grado académico de Bachiller en Ingeniería Mecánica, Ancash, Publisher: Universidad Continental, 2020, Disponible en: https://hdl.han dle.net/20.500.12394/8683, [Consulta: 22 de marzo de 2023].
- SUÁREZ, J.; RÍOS, A.; LINARES, E.: "Unidades integrales de servicios técnicos de maquinaria agrícola", *Revista Ciencias Técnicas Agropecuarias*, 20(2): 15-19, 2011, ISSN: 2071-0054, Publisher: Universidad Agraria de La Habana.
- TESOURO, M.O.; VENTURELLI, L.; ROBA, M.A.; ROMITO, A.; DONATO, L.B.; BONGIOVANNI, R.; ERAZZU, L.E.; FONTANA, P.D.; PERALTA, A.: "Yields and economic results of sugarcane cultivation under an alternative system compared to traditional management", En: *International Society of Sugar Cane Technologists*, Ed. International Society of Sugar Cane Technologists, 2019.

*Yoel Betancourt-Rodríguez*, Dr. C., Investigador Titular, Instituto de Investigaciones de la Caña de Azúcar Villa Clara (INICA-Villa Clara). Autopista Nacional km 246, Ranchuelo, Villa Clara. Profesor Titular adjunto de la Universidad Central "Marta Abreu" de las Villas (UCLV), Cuba. e-mail: <u>yoel.betancourt@nauta.cu</u>; <u>yoelbr15@gmail.com</u>.

*Rainiel Sánchez-Sánchez*, Ingeniero Agrícola, Empresa Agroindustrial Azucarera (EAA) Panchito Gómez Toro, Cuba. e-mail: <u>rainiel.sanchez@nauta.cu</u>.

Anabel Quintero, Ingeniero Agrónomo, Instituto de Investigaciones de la Caña de Azúcar (INICA), INICA-Cienfuegos, Cuba. e-mail: anabelquinterocabrera@gmail.com.

*Omar Antúnez-Antúnez*, Ingeniero Agrónomo, Empresa Agroindustrial Azucarera (EAA) 5 de Septiembre, Cuba. e-mail: <u>omar.antunes@5sept.azcuba.cu</u>.

The authors of this work declare no conflict of interests.

AUTHOR CONTRIBUTIONS: Investigation: Yoel Betancourt Rodríguez, Rainiel Sánchez Sánchez, Anabel Quintero y Omar Antúnez Antúnez. Methodology: Yoel Betancourt Rodríguez. Validation: Yoel Betancourt Rodríguez, Rainiel Sánchez Sánchez, Anabel Quintero y Omar Antúnez Antúnez. Writing, review & editing: Yoel Betancourt Rodríguez, Rainiel Sánchez Sánchez Sánchez, Anabel Quintero y Omar Antúnez Antúnez Antúnez

This article is under license <u>Creative Commons Attribution-NonCommercial 4.0 International (CC BY-NC 4.0)</u> The mention of commercial equipment marks, instruments or specific materials obeys identification purposes, there is not any promotional commitment related to them, neither for the authors nor for the editor.